

Welcome to mortgage online banking

Customer Guide

Reasons to love our new mortgage experience

Features

- Make a one-time payment or enroll in autopay
- View escrow details (hazard, insurance, optional insurance)
- Generate payoff statements
- Review monthly online statements, escrow analysis, etc.
- Review Amortization Schedules
- Loan Calculator calculate hypothetical scenarios (projected payoff date, additional to principal, or large principal curtailment)
- Update personal information (address, phone number, email)
- Contact Us via Secure Message routed to the Customer Resource Center
- And more!

Benefits

- Get mobile access
- Single login integrated with online banking
- No navigating to a separate page

How to log in

It's easy!

- 1. Go to our website www.UmpquaBank.com
- 2. Select "Log in" from the top right corner navigation
- 3. Choose "Personal Banking" from the login options
- 4. Enter your Login ID
- 5. Enter your Password
- 6. Choose how to receive your secure access code. Then enter your code, and you're in!

Log in

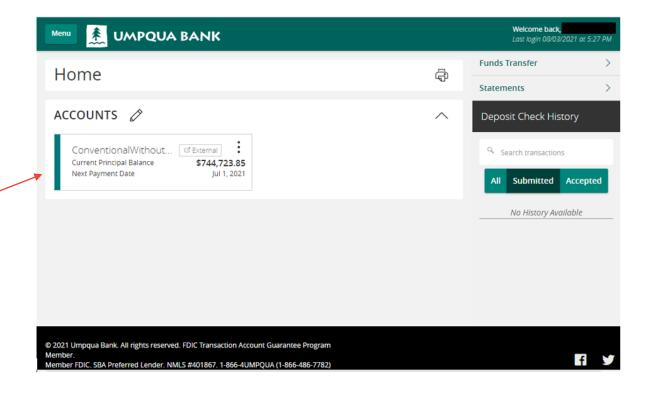
Choose your login:

Personal Banking

Bank account dashboard

How to access your mortgage

 From your bank account dashboard, select the tile for the mortgage account, which will open your mortgage account in a new window.



Mortgage dashboard

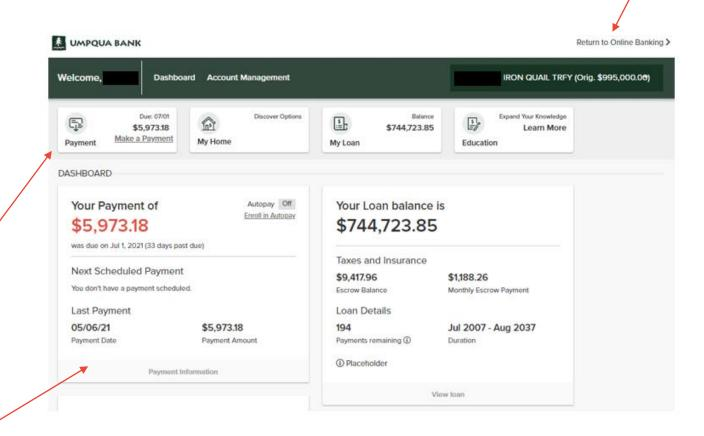
Your mortgage account will open up in a new window

To return to your bank account dashboard, select the link in the upper right corner of the screen.

Learn the lingo

At the top of the dashboard are the main navigation "chiclets". Select them to view more information.

Below the chiclets are "tiles". Tiles are larger and display more information. Select them to view more information.

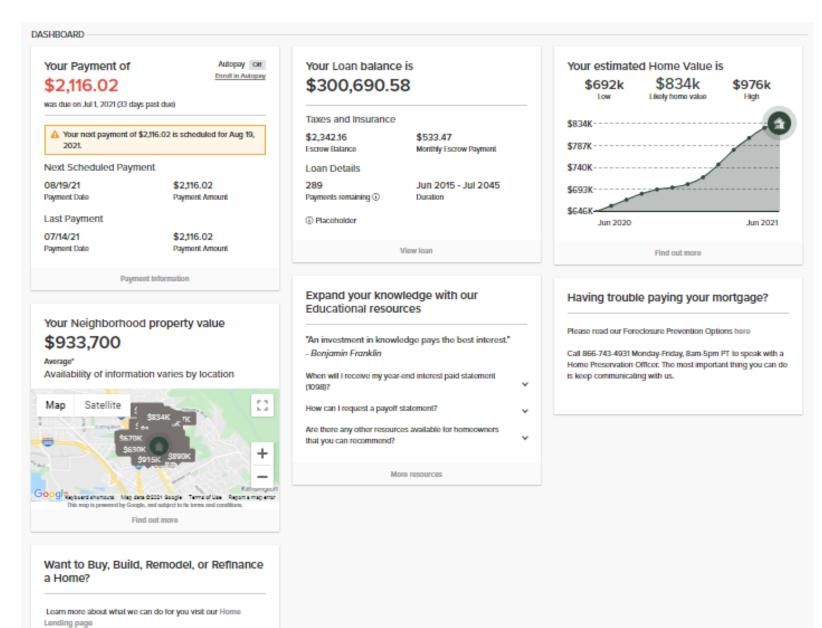




Dashboard tiles

Your dashboard gives you an account overview. You can:

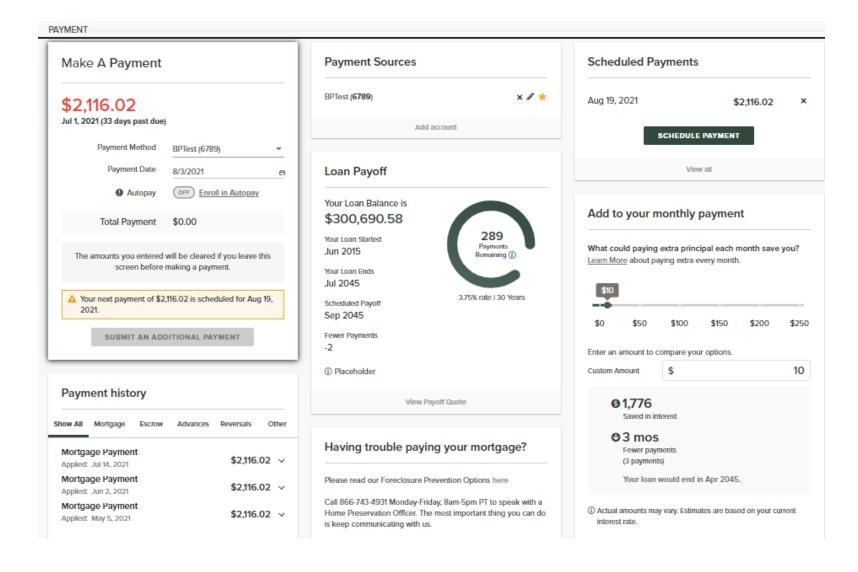
- View payment information and enroll in autopay
- View loan balance and home value
- See neighborhood property values



Payment page

There's a variety of payment information

- Make a payment
- View scheduled payments
- Enroll in autopay
- View payment history
- Add accounts for making payments
- Pay a lump sum amount



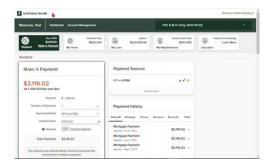


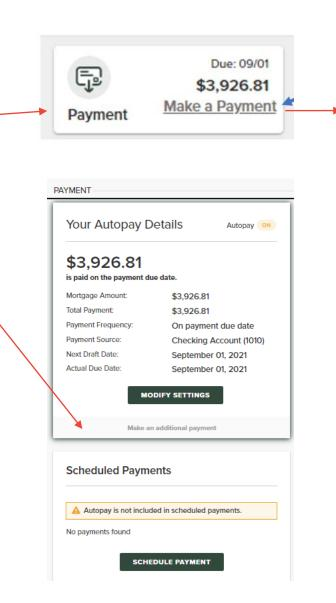
Make a payment

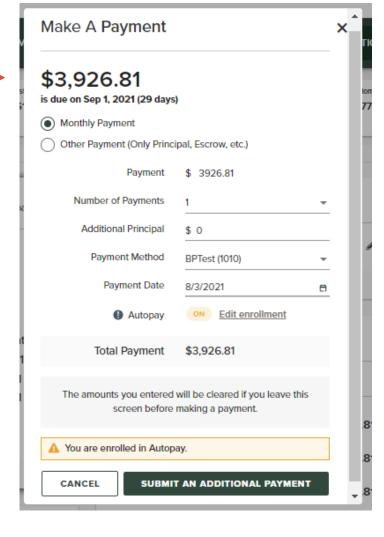
There's two ways, either:

- 1. Select the hyperlink on the Payment chiclet to get the Make a Payment pop-up.
- Or click the Payment tile to go to the Payment page. Here you can setup or review autopay or schedule payments.

Watch a video on how to make a payment.



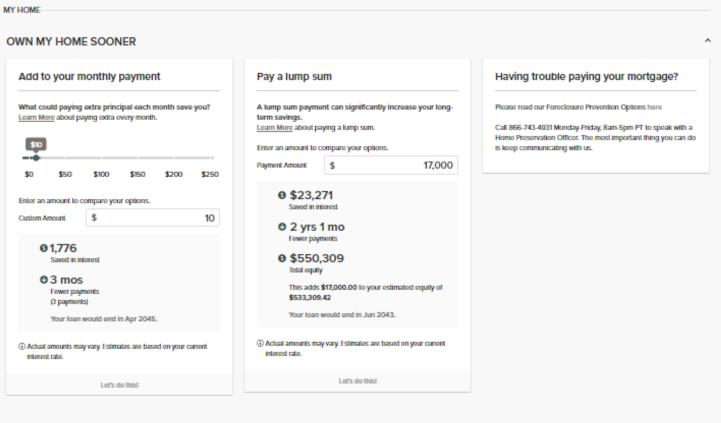




My Home

This page has tools and calculators to help you make decisions

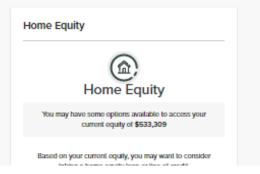
- Learn more about owning your home sooner
- View information about the equity in your home.
- View LTV information
- Pay a lump sum amount



USE MY EQUITY



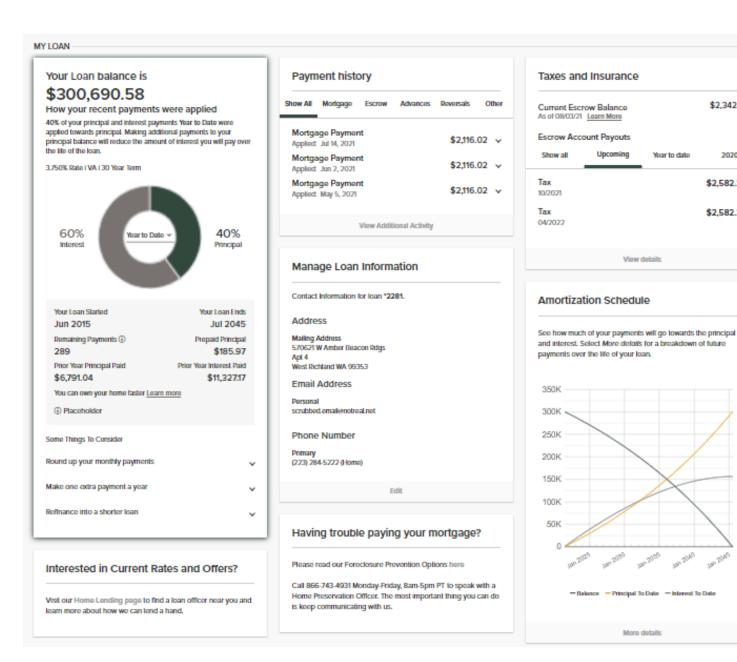
If You Bought Another Home How much could you afford? Based on your estimated home equity of \$533,309 \$458k Buying an Investment Property More details



My Loan

Here you can:

- View loan balance, remaining payments and other information
- View payment history.
- View taxes and insurance information
- View amortization schedule
- Manage your loan information address, email, phone number





\$2,342.16

2020

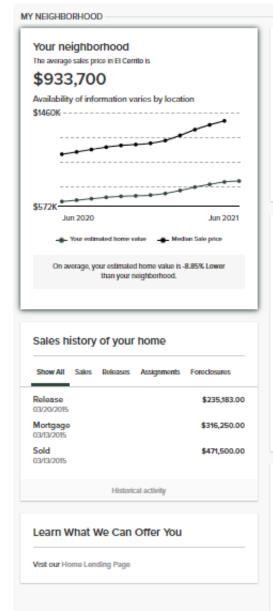
\$2,582,22

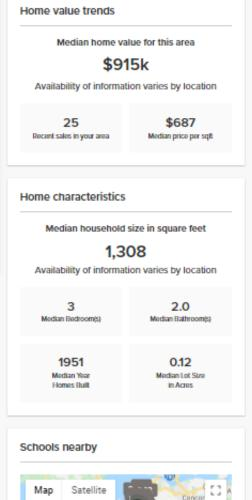
\$2,582.22

My Neighborhood

Thinking about moving?

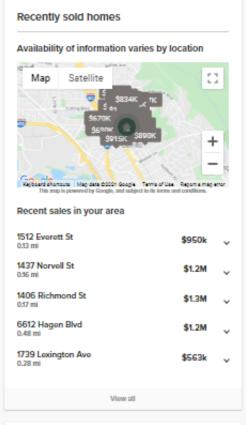
- View average sales prices in your neighborhood
- See home value trends
- View recently sold homes
- View nearby school information
- See the sales history of your home





Keyboard shortouts. Mag data \$2001 Google. Terms of Use. Report a mag error

This map is powered by Google, and subject to its terms and o

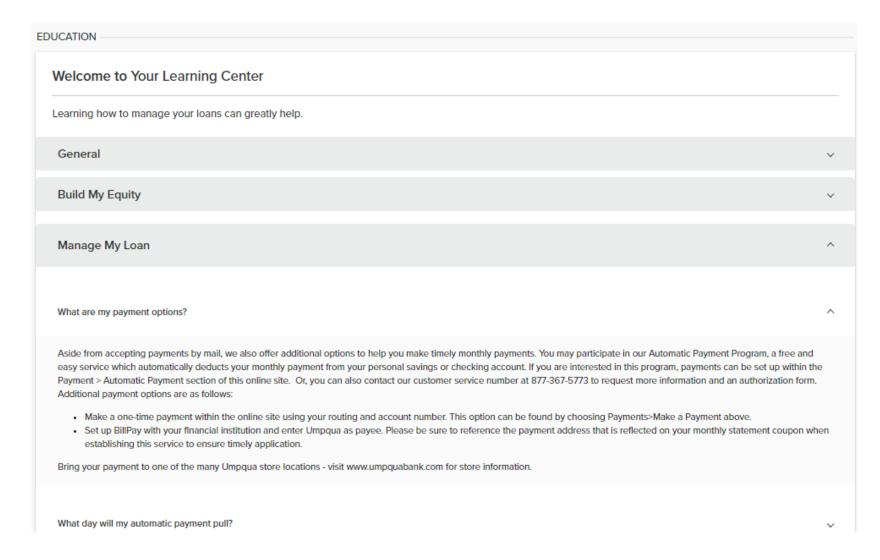




Education

Need help?

 View FAQs and find other useful information about your mortgage account





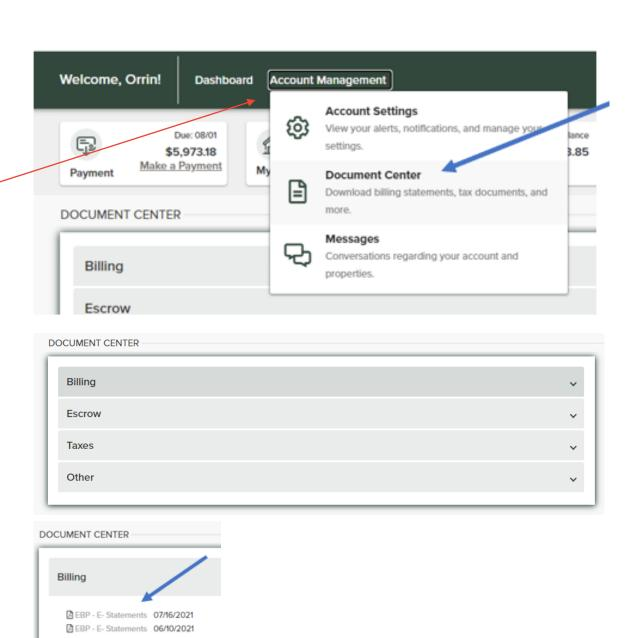
Document Center

Get access to your documents

- From the dashboard select Account Management then select Document Center
- View statements or escrow and tax documents. Select from drop down menu.

Watch a video for accessing your documents.





BEBP - E- Statements 05/10/2021
BEBP - E- Statements 04/09/2021

Questions?

Give us a call

(866) 486-7782 Mon-Fri, 8am-6pm Sat-Sun, 8am-5pm or download the Umpqua Go-To app





Thank You

